## FIXED INCOME MARKET REPORT

### 17<sup>TH</sup> FEBRUARY, 2025

# FIXED INCOME MARKET UPDATE GFM

**HIGHLIGHTS:** Last week's treasury bills auction saw total bids exceed the Central Bank's offer with a higher oversubscription 119.38%.

Total bids worth GH¢17,699.41 million were received across the three T-bill maturities recording a 53.30% acceptance rate. The largest amount of GH¢5,226.44 million, was brought in from 91-day T-bill issuance, while GH¢1,457.36 million was brought in from 182-day T-bills. Also, the 364-Day marked a return in this auction with GH¢2,750.43 worth of bids accepted.

Average yields dipped again across two tenors with the 91-day Treasury Bills settling at 26.86% down from 27.98%, representing a 113-bps fall compared to the 151-bp drop last week Also, the 182-day Treasury Bills yield declined, sitting at 27.81% compared to 28.69% last week. The 364-Day bill also settled at 29.07%.

The target for the upcoming auction is 4.20% lower at GH¢7,729.00 million. The securities on offer will include the 91-day, 182-day, and 364-day Treasury Bills.

#### BREAKDOWN OF TREASURY AUCTION

| SECURITIES                         | Tendered<br>(GH¢ MN) | Accepted<br>(GH¢ MN) |
|------------------------------------|----------------------|----------------------|
| 91-DAY T-BILLS                     | 6,820.71             | 5,226.44             |
| 182-DAY T-BILLS                    | 4,594.54             | 1,457.36             |
| 364-DAY T-BILLS                    | 6,284.16             | 2,750.43             |
| TOTAL                              | 17,699.41            | 9,434.23             |
| Source: Bank of Ghana SRI Research |                      |                      |

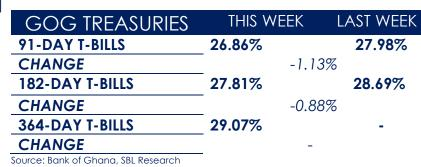
91-Day bill , 182-Day bill & 364-Day bill



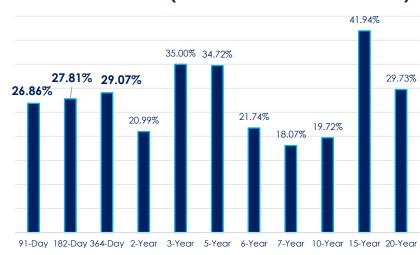
#### SUMMARY OF GFIM ACTIVITIES JAN '25

| INDICATOR   | JAN. '25          | JAN. '24          |
|-------------|-------------------|-------------------|
| VOLUME      | 16,896,288,176    | 14,855,643,824    |
| CHANGE      | 13.74%            |                   |
| VALUE (GH¢) | 13,971,529,605.44 | 11,414,489,705.54 |
| CHANGE      | 22.40%            |                   |

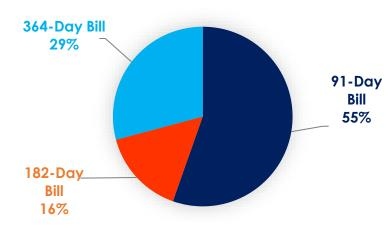
Source: Ghana Stock Exchange



#### TREASURY RATES YIELD (17th Feb. 2025 – 21th Feb. 2025)



#### BREAKDOWN OF TOTAL AMOUNT RAISED



# NEXT AUCTION DETAILS TENDER NO. 1943 TARGET SIZE GH¢ 7,729.00 million AUCTION DATE 21st February, 2025 SETTLEMENT DATE 24th February, 2025 SECURITIES ON OFFER 91, 182, and 364-Day T-Bills

**Disclaimer** - SIC Brokerage and its employees do not make any guarantee or other promise as to any results that may be obtained from using our content. No one should make any investment decision without first consulting his or her own Investment advisor and conducting his or her own research and due diligence. SIC Brokerage disclaims any and all liabilities in the event that any Information, commentary, analysis, opinions, advice and/or recommendations prove to be inaccurate, incomplete or unreliable, or result in any investment or other losses.